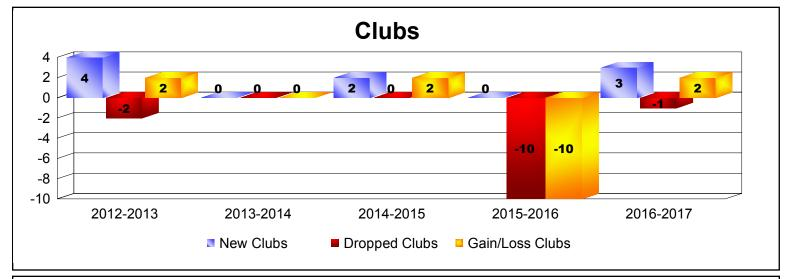
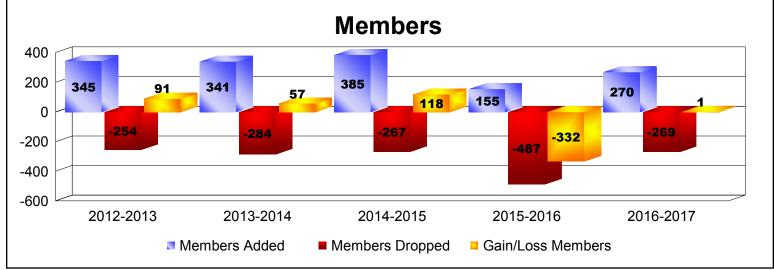
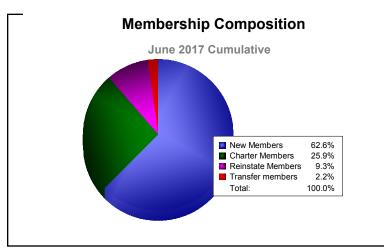
District LC 3

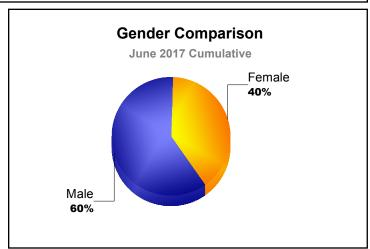
As of June 2017 Cumulative

Year	New Clubs	Dropped Clubs	Gain/ Loss Clubs	New Members	Charter Members	Reinstate Members	Transfer Members	Total Member Added	Total Members Dropped	Gain/ Loss Members
2012-2013	4	-2	2	216	118	8	3	345	-254	91
2013-2014	0	0	0	314	13	12	2	341	-284	57
2014-2015	2	0	2	278	54	45	8	385	-267	118
2015-2016	0	-10	-10	140	4	6	5	155	-487	-332
2016-2017	3	-1	2	169	70	25	6	270	-269	1
Average	2	-3	-1	223	52	19	5	299	-312	-13









MBR0065 Page 1 of 1 7/21/2017 12:49:07PM